

TECHNICAL DATA SHEET NO: PINK

PAGE: 1 of 4

VERSION: 2/15/11/16

PRINT DATE: 4/10/2017

PINKGRIP



Colour	Product Code	Pack Size	Box Qty
PINK	PINKGRIP	350ML	12

Product Description

PINK GRIP is a revolutionary new direct bond cartridge applied adhesive formulated specifically for the professional user, using polymers at the leading edge of adhesive technology. PINK GRIP bonds to virtually all common building surfaces and is designed for both external and internal use.

Benefits

- Enhance slump resistance for quick and simple direct bonding to most substrates without the use of temporary supports in most applications.
- Pink colour gives easy product recognition.
- Excellent early and ultimate adhesive strength on both porous and non-porous substrates.
- Excellent gap filling properties to accommodate uneven surfaces.
- Good "nip off" qualities to prevent messy stringing of the adhesive
- No need for double stick applications or underpinning in many instances (although product may be used via double stick method if required)
- Suitable for both vertical and horizontal use.
- Suitable for use on both non porous and porous surfaces.
- Excellent external weathering properties-Suitable for interior and exterior use

Areas For Use

- Bonding dado rails, architrave's and skirting
- Fixing parquet and cork flooring.
- Fixing wall cladding direct to internal wall surfaces or timber battens.
- Fixing battens directly onto walls without fastenings.
- Bonding carpet gripper systems to most floors without the need for nails or tacks.
- Bonding stair nosing to concrete or wooden stairs.
- Fixing polyester, wood, PVCu or metal thresholds.
- Fixing nameplates, plastic boxes, decorative frames, wall sockets and junction boxes to most surfaces.
- Securing aluminium or other skin panels to the framework or portable industrial buildings and caravans.

Limitations

- Do not use on damp surfaces: use EVERBUILD GUN A NAIL.
- Do not use as a mirror adhesive: use EVERBUILD STIXALL
- Do not use on polystyrene/Styrofoam/expanded polyurethane use EVERBUILD GUN A NAIL.
- Heavy materials (greater than 10kg per sq meter) must be supported for at least 8-24 hours depending on size of item.



TECHNICAL DATA SHEET NO: PINK

PAGE: 2 of 4

VERSION: 2/15/11/16

PRINT DATE: 4/10/2017

- Solvents present may attack sensitive plastics. If in doubt, test a small area first.
- Only suitable for overhead applications when used in conjunction with mechanical fixings.

Surface Preparation

The surfaces to be glued must be clean, dry and free from dust, grease and other contaminants. New concrete or plaster should be allowed adequate time to dry and mature. If this is not possible, use EVERBUILD GUN A NAIL.

Porous or friable surface should first be primed with dilute contact adhesive or PVA and allowed to dry.

Application

- All surfaces to be sealed must be sound, clean, dry and totally dust free.
- Cut the tip of the cartridge taking care not to damage the thread.
- Apply nozzle and cut cleanly at an angle of 45 degrees. Apply using a standard sealant gun.

DIRECT BOND METHOD

Apply a 6mm bead in a zig zag along the length of the item to be fixed. For panels, centre beads at 350mm max. Press into place and apply an even pressure onto the entire surface. Leave to cure for 24-48 hours. For extremely heavy items, provide temporary support whilst curing. Where gap filling is necessary, for example battens against an uneven wall, mark the areas where there is a larger gap and apply a thicker bead in these areas.

DOUBLE STICK METHOD

Apply adhesive as above. Immediately press firmly into position to ensure adequate transfer of the adhesive and then pull away to affect the adhesive transfer. Allow adhesive to dry apart for 5 minutes before pressing finally into position. Allow to dry for 24 hours before subjecting to traffic.

• Tools and excess adhesive can be cleaned using white spirits or turpentine substitute.

Specific Data

TEST	RESULT
Form	Pink Paste
Viscosity	~400,000 mPas
Coverage	Approx 10 linear meters
Solids Content	70 +/- 1%
Ash Rate	45+/- 1%
VOC	30 +/- 1 %
SG	1.2 – 1.3
Flash Point	-10°C
Application Temperature	+5 - +40°C
Temperature Resistance	-20 - +50°C
Chemical Resistance	Excellent to dilute acids and alkali's, poor to most organic solvents.

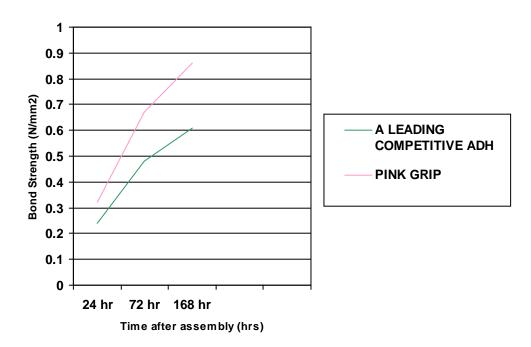


TECHNICAL DATA SHEET NO: PINK

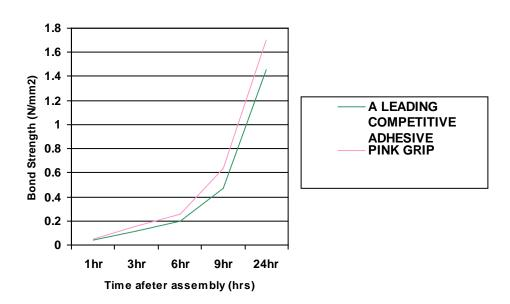
PAGE: 3 of 4

VERSION: 2/15/11/16 PRINT DATE: 4/10/2017

Adhesive bond Strength (pvc/pvc)



Early Adhesive bond Strength (wood/wood)

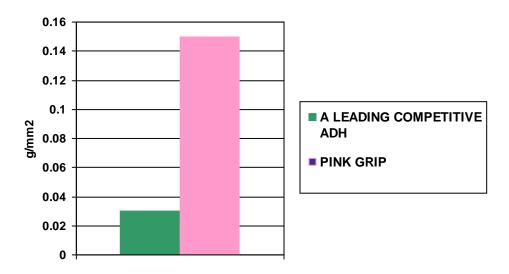




TECHNICAL DATA SHEET NO: PINK

VERSION: 2/15/11/16 PAGE: 4 of 4 PRINT DATE: 4/10/2017

Initial Slump Resistance (g/mm2)



Health & Safety

Consult MSDS for full list of hazards.

Storage

Store in original unopened containers between 5 and 25°C. Do not store above 30°C. Store as flammable goods.

Shelf Life

12 months from date of manufacture in unopened containers.

The technical data contained herein is based on our present knowledge and experience and we cannot be held liable for any errors, inaccuracies, omissions or editorial failings that result from technological changes or research between the date of issue of this document and the date the product is acquired. Before using the product, the user should carry out any necessary tests in order to ensure that the product is suitable for the intended application. Moreover, all users should contact the seller or the $manufacturer\ of\ the\ product\ for\ additional\ technical\ information\ concerning\ its\ use\ if\ they\ think\ that\ the\ information\ in\ their$ possession needs to be clarified in any way, whether for normal use or a specific application of our product. Our guarantee applies within the context of the statutory regulations and provisions in force, current professional standards and in accordance with the stipulations set out in our general sales conditions. The information detailed in the present technical data sheet is given by way of indication and is not exhaustive. The same applies to any information provided verbally by telephone to any prospective or existing customer.